



PENNAR INDUSTRIES LIMITED

Q3 & 9M FY19 RESULTS PRESENTATION

FEBRUARY 2019



Disclaimer



This presentation and the accompanying slides (the "Presentation") have been prepared by Pennar Industries Limited ("Pennar" or the "Company") solely for information purposes and do not constitute an offer to sell or, recommendation or solicitation of an offer to subscribe for or purchase any securities and nothing contained herein shall form the basis of any contract or commitment whatsoever.

The information contained in this Presentation should be considered in the context of the circumstances prevailing at the time and has not been, and will not be, updated to reflect material developments which may occur after the date of the Presentation. The information set out herein may be subject to updating, completion, revision, verification and amendment and such information may change materially. This presentation is based on the economic, regulatory, market and other conditions as in effect on the date hereof. It should be understood that subsequent developments may affect the information contained in this presentation, which neither the Company nor its affiliates, advisors or representatives are under an obligation to update, revise or affirm.

You acknowledge and agree that the Company and/or its affiliated companies and/or their respective employees and/or agents have no responsibility or liability (express or implied) whatsoever and howsoever arising (including, without limitation for any claim, proceedings, action, suits, losses, expenses, damages or costs) which may be brought against or suffered by any person as a result of acting in reliance upon the whole or any part of the contents of this Presentation and neither the Company, its affiliated companies nor their respective employees or agents accepts any liability for any error, omission or misstatement, negligent or otherwise, in this Presentation and any liability in respect of the Presentation or any inaccuracy therein or omission therefrom which might otherwise arise is hereby expressly disclaimed.

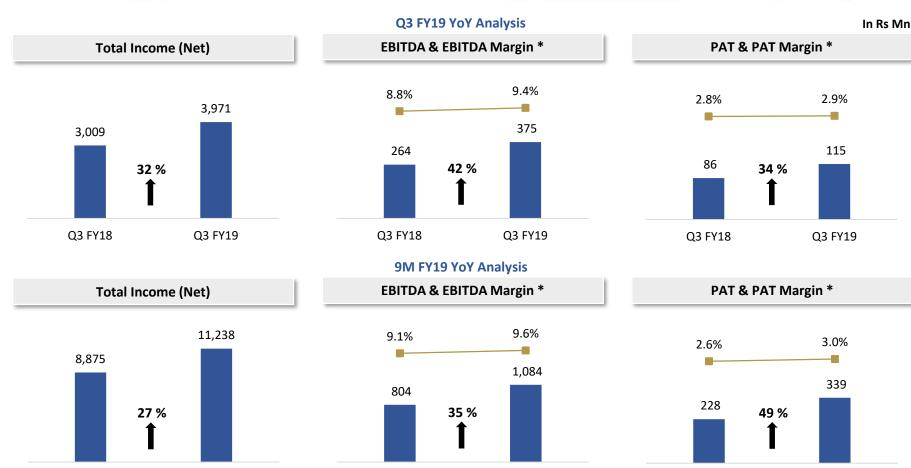
Certain statements contained in this Presentation may be statements of the Company's beliefs, plans and expectations about the future and other forward looking statements that are based on management's current expectations or beliefs as well as a number of assumptions about the Company's operations and factors beyond the Company's control or third party sources and involve known and unknown risks and uncertainties that could cause actual results to differ materially from those contemplated by the relevant forward looking statements. Forward looking statements contained in this Presentation regarding past trends or activities should not be taken as a representation that such trends or activities will continue in the future. There is no obligation to update or revise any forward looking statements, whether as a result of new information, future events or otherwise. You should not place undue reliance on forward looking statements, which speak only as of the date of this Presentation.

Discussion Summary

- Quarterly Results Update
- Company Overview

Q3 & 9M FY19: Key Highlights (Standalone)





9M FY19

9M FY18

9M FY18

9M FY18

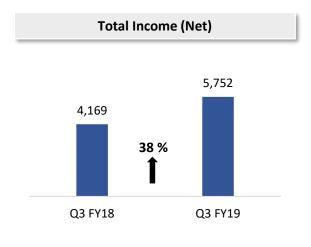
9M FY19

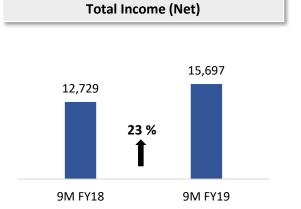
9M FY19

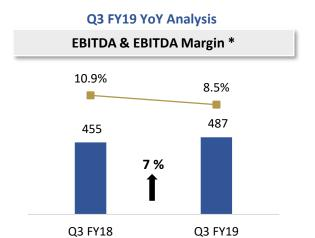
Q3 & 9M FY19: Key Highlights (Consolidated)

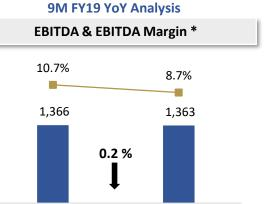


In Rs Mn



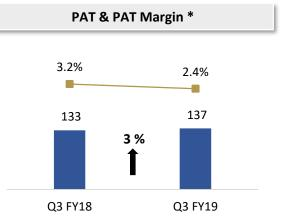


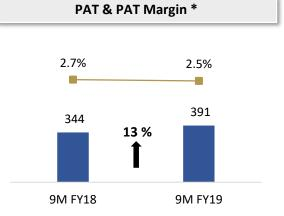




9M FY19

9M FY18





Q3 FY19: Key Business Updates



Engineering Products

Rising share of value-added & higher margin engineering products leading to improved gross margins

- Supply of critical structural railway components (coaches, wagons, other parts) generated gross revenues of Rs 938 Mn, delivering 61% YoY growth in Q3 FY19. There are total 32 existing customers with major customers like Integral Coach Factory, Modern Coach Factory.
- Supply of critical industrial components (to Automobile & White Goods sector) generated gross revenues of Rs 313 Mn, delivering 36% YoY growth in Q3 FY19
- Supply of precision tubes generated gross revenues of Rs 773 Mn, delivering 32% YoY growth in Q3 FY19. They have more than 350 customers and major customers like Mahindra, Gabriel, Yamaha, Bridgestone.
- Supply of other fabricated products like ESP electrodes, building materials, special grade CRSS, solar MMS etc. generated revenues of Rs 2,131 Mn, delivering 19% YoY growth in Q3 FY19
- Robust momentum in new orders across all product segments from existing as well as new customers

Q3 FY19: Key Business Updates



Engineering Solutions

PEBS Pennar:

- Pre-engineered buildings generated gross revenues of Rs 1,569 Mn, delivering 44% YoY growth in Q3 FY19
- Solar MMS generated gross revenues of Rs 187 Mn in Q3 FY19
- Engineering Services generated Rs 49 Mn, delivering 36% YoY growth in Q3 FY19
- Robust order book at PEBS Pennar worth Rs 4,840 Mn as on 31st December 2018 backed by order inflow of Rs 1,859 Mn which consisted of new order inflow of Rs 607 Mn and repeat order inflow of Rs 1,252 Mn
- New customers added Carrier Media Pvt. Ltd., Alcargo, Gemini Edible Oils, P.S Group, Sunworks

Pennar Enviro:

- Pennar Enviro received Rs 618 Mn order inflow, out of which Rs 595 Mn were new orders and Rs 23 Mn were repeat orders
- Major New customers added Reliance Infrastructure Limited(METL), Ambuja Cement Limited, Mylan Labs, Dr. Reddy's Laboratories
- 2 new dealers were added in Q3 FY19 taking the total dealer count to 12, appointed for Standard Products in Telangana, Andhra Pradesh, Delhi, Tamil Nadu and Gujarat

Q3 FY19: Key Projects Under Execution (PEBS Pennar)








Q3 FY19: Key Projects Under Execution (PEBS Pennar)





Q3 FY19: Key Projects Under Execution (PEBS Pennar)







Q3 FY19: Key Projects Under Execution (Pennar Enviro)









Q3 & 9M FY19: Standalone Profit & Loss Statement



Particulars (Rs. in Mn)	Q3 FY19	Q3 FY18	YoY%	9M FY19	9M FY18	YoY%	FY18
Revenue From Operations (Net of Taxes)	3,920	2,994	30.9%	11,130	8,843	25.9%	12,274
Other Income	50.2	15	241.5%	108	32	242.2%	59.8
Total Income	3,971	3,009	32.0%	11,238	8,875	26.6%	12,334
COGS	2,441	2,042	19.5%	7,145	6,145	16.3%	8,305
Gross Profit	1,530	966	58.3%	4,093	2,730	49.9%	4,029
Gross Margin %	38.5%	32.1%	641 bps	36.4%	30.8%	566 bps	32.7%
Employee Expenses	248	177	39.8%	711	513	38.8%	711
Other Expenses	907	525	72.7%	2,298	1,414	62.6%	2,115
EBITDA	375	264	42.0%	1,084	804	34.9%	1,204
EBITDA Margin %	9.4%	8.8%	66 bps	9.6%	9.1%	59 bps	9.8%
Depreciation	53	40	31.8%	151	104	44.5%	168
Finance Cost	153	100	52.4%	413	291	41.9%	434
Exceptional Items	0	0	-	0	0	-	213
PBT	170	124	36.8%	520	408	27.4%	815
Taxes	55	38	42.9%	182	180	0.7%	273
PAT	115	86	34.1%	339	228	48.5%	543
PAT Margin %	2.9%	2.8%	5 bps	3.0%	2.6%	44 bps	4.4%

Q3 & 9M FY19: Consolidated Profit & Loss Statement



Particulars (Rs. in Mn)	Q3 FY19	Q3 FY18	YoY%	9M FY19	9M FY18	YoY%	FY18
Revenue From Operations (Net of Taxes)	5,676	4,149	36.8%	15,480	12,650	22.4%	17,681
Other Income	76	19.6	287.8%	216	79	172.4%	159
Total Income	5,752	4,169	38.0%	15,697	12,729	23.3%	17,840
COGS	3,471	2,493	39.2%	9,662	7,823	23.5%	10,776
Gross Profit	2,282	1,675	36.2%	6,035	4,906	23.0%	7,063
Gross Margin %	39.7%	40.2%	-53 bps	38.4%	38.5%	-10 bps	39.6%
Employee Expenses	403	307	31.3%	1,158	889	30.2%	1,228
Other Expenses	1,392	914	52.4%	3,514	2651	32.6%	3,618
EBITDA	487	455	7.0%	1,363	1,366	-0.2%	2,218
EBITDA Margin %	8.5%	10.9%	-245 bps	8.7%	10.7%	-205 bps	12.4%
Depreciation	76	77	-1.7%	207	212	-2.3%	293
Finance Cost	194	147	31.6%	525	477	10.1%	674
Exceptional Items	0	0	-	0	0	-	130
РВТ	218	231	-5.8%	630	677	-6.9%	1,381
Taxes	65	57	14.3%	207	247	-16.2%	476
PAT Before MI	153	174	-12.3%	423	430	-1.5%	905
Minority Interest	16	42	-62.1%	33	85	-61.6%	202
PAT After MI	137	133	3.4%	391	344	13.5%	703
PAT Margin %	2.4%	3.2%	-80 bps	2.5%	2.7%	-22 bps	3.9%

Discussion Summary

- Quarterly Results Update
- Company Overview

Diversified Engineering Company With End-To-End Capabilities



Wide Spectrum of Engineered Products & Customised Turnkey Engineering Solutions Across Diverse Industries

Strong Pedigree & Engineering Excellence

35+ Years of **Experience**

1,500+ **Engineered Products**

1,000+ **Customers Across Industries**

7 **Manufacturing Plants**

2,500+ **Employee** Base

Engineered Products *

Engineering Solutions **

Extensive Product & Service Offerings

- Wide range of customised engineering products catering to diverse sectors
- Strong designing & manufacturing capabilities
- FY18 Revenues: Rs 12.334 Mn

 Leading player in Pre-Engineered Buildings, Solar EPC, Designing & Engineering Services with presence in USA

- Water Treatment Solutions (EPC + O&M), Water Treatment Chemicals & Fuel Additives
- FY18 Revenues: Rs 6,306 Mn

Exposure to High Growth Sectors

Automobiles

Construction & Infrastructure

General **Engineering**

White Goods

Railways

Solar

Prominent Clientele From Diverse Sectors















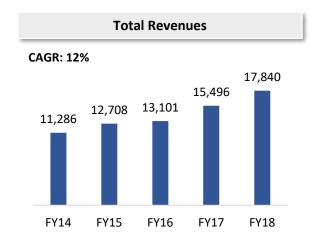


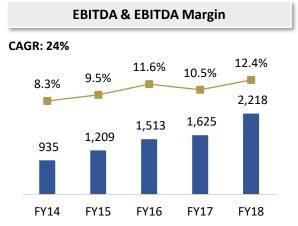
LARSEN & TOUBRO

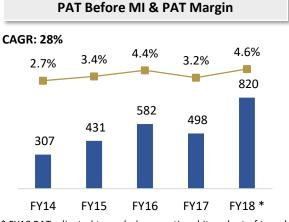
Strong Track Record: Consistent Growth & Improving Profitability



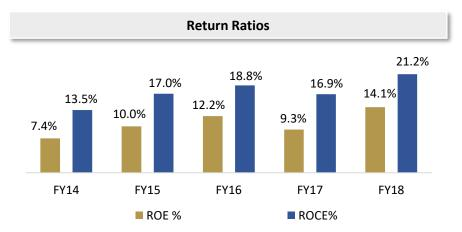
In Rs Mn

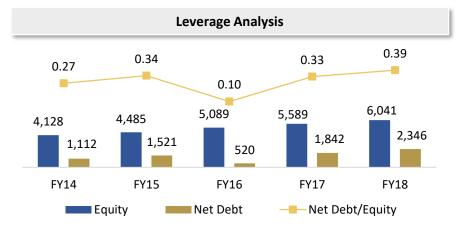












Robust Manufacturing Facilities & Pan India Sales Network





Location	Products
Patancheru, Andhra Pradesh	Press Components, Profiles, ESP / Building Products, Sheet Piles / Solar, Railway Components, CRSS, Fabrication
Chennai, Tamil Nadu	Coaches, Auto Profiles, Components / Hydraulics, Building Products
Isnapur, Andhra Pradesh	CRSS, ERW / CDW Tubes, Profiles, Solar
Velchal, Telangana	Strip Galvanizing, Hot Dip Galvanizing
Tarapur, Maharashtra	Solar, Building Products, Auto Profiles, ESP
Sadashivpet, Telangana	Pre-Engineered Building Systems
Mallapur, Hyderabad	Fuel Additives, Water Treatment Chemicals & Solutions

Experienced Leadership & Management Team





Nrupender Rao Executive Chairman



Aditya N. Rao Vice Chairman & Managing Director



P. V. Rao Managing Director PEBS Pennar



K. Chakravarthy
CEO
Pennar Enviro



Dayasagar Rao Operations



Y Narasimha Rao Business Head, Steel Products



M. Bhoopal Reddy
Business Head,
Tubes



Shiva Kumar K Business Head, Industrial Components

Board of Directors – Strong Corporate Governance





Nrupender Rao Executive Chairman



Aditya N. Rao Vice Chairman, Managing Director



P. V. Rao Managing Director PEBS Pennar



K Lavanya Kumar Executive Director

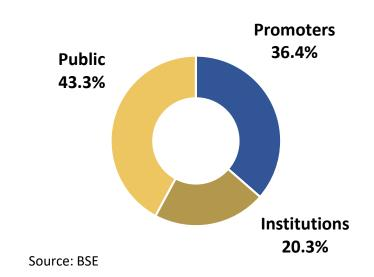
Name	Designation	Description
Eric James Brown	Non-Executive Director	 President and CEO of Pennar Global, Inc. 30+ years of experience
Vishal Sood	Non-Executive Director	 Managing Director at SAIF partners Earlier worked with Kotak, SSKI and SBI Capital Markets
Chandrasekhar Sripada	Non-Executive Independent Director	 40+ years corporate career in HRM across Public, Private and Multi-National Companies MBA, MA & PhD
C Parthasarathy	Non-Executive Independent Director	 One of the founders of Karvy Group and responsible for building Karvy as one of India's truly integrated financial services organizations He has been actively associated with various professional bodies in senior capacities over the last decade
B Kamalaker Rao	Non-Executive Independent Director	 Serving as Director on Boards of several Government and Public Sector Undertakings Distinguished member of the AP Legislative Council and a Senior Spokesperson for his political party
Manish Sabharwal	Non-Executive Independent Director	 Member of the Prime Ministers Council on Skill Development and has served on the Planning Commission steering committee on labour and employment for the Eleventh five year plan (2007-12) He is a member of the CII core group on labour reforms
Varun Chawla	Non-Executive Independent Director	 9+ years of Investment Banking experience He was one of the founders of myguesthouse.com, acquired by Make My Trip.
Sita Vanka	Non-Executive Independent Director	 Professor and Dean at the School of Management Studies, and a Joint Professor at the Centre for Women's Studies, University of Hyderabad Over three decades of teaching experience in the areas of Women Studies, Educational Management, Human Resource management and Entrepreneurship

Independent Directors 19

Shareholding Structure



Shareholding Pattern – December 2018



Key Shareholders – December 2018

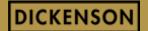
Saif India IV FI Holdings Limited	10.09%
Franklin India Smaller Companies Fund	7.22%
Ashmore India Opportunities Fund	1.25%



Thanking You



Sunil Kuram
Vice President
Email ID: sunil.kuram@pennarindia.com



Nilesh Dalvi / Neha Butala

IR Consultant

Contact No: 9819289131 / 8879003342

Email ID: nilesh.dalvi@dickensonir.com / neha.butala@dickensonir.com